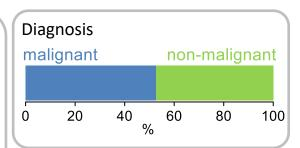
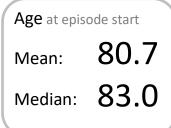
Western Australia

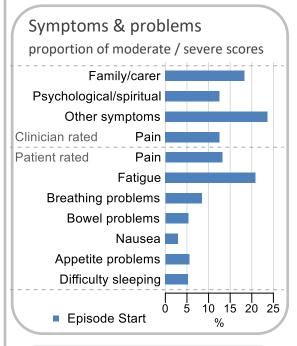
January to June 2023, Community setting

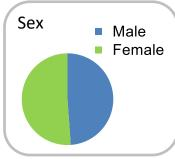


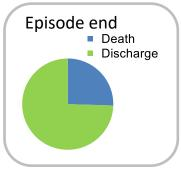
Patient outco	mes			
	\checkmark	Ν	Result	
Date ready for car	e to e	pisode s	start	
Day of/day after	3919	4111	95.3%	
Time in unstable p	hase			
Three days or less	424	508	83.5%	
Symptoms & prob	lems	•		
Anticipatory Care				
Pain PCPSS	7127	8227	86.6%	
Pain SAS	7097	8150	87.1%	
Fatigue	6018	7178	83.8%	
Breathing problems	8227	8725	94.3%	
Family/carer	6029	7089	85.0%	
Responsive Care				
Pain PCPSS	971	1440	67.4%	
Pain SAS	946	1474	64.2%	
Fatigue	1239	2424	51.1%	
Breathing problems	493	886	55.6%	
Family/carer	825	1321	62.5%	
Casemix adjusted	outco	mes		
Pain PCPSS		9667	0.03	
Other symptoms		9199	0.08	
Family/carer		8410	0.10	
Psychological/spiritual		9645	0.07	
Pain SAS		9624	0.16	
Nausea		9605	0.11	
Breathing problems		9611	0.21	
Bowel problems		9594	0.16	
= Positive outco	mes	N = Tota	l outcomes	













Phases per episode

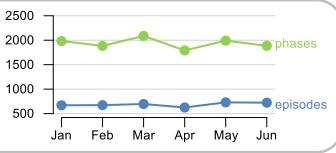
2.2

Volume of data

Patients: 3,860

Episodes: 4,708

Phases: 11,623



Episode length in days

Mean: 32.1

Median: **23.0**

