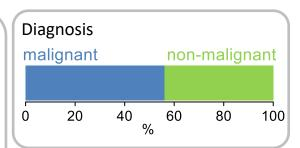
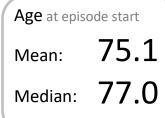
## Western Australia

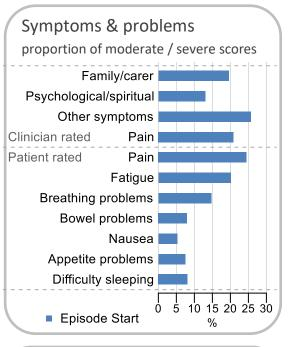
January to June 2023, Inpatient setting

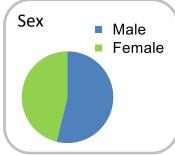


	$\checkmark$	Ν	Result	
Date ready for car	e to e	pisode s	start	
Day of/day after	3912	4117	95.0%	
Time in unstable p	hase			
Three days or less	1000	1084	92.3%	
Symptoms & prob	lems			
Anticipatory Care				
Pain PCPSS	5006	5441	92.0%	
Pain SAS	4653	5097	91.3%	
Fatigue	4973	5312	93.6%	
Breathing problems	5606	5821	96.3%	
Family/carer	3469	3735	92.9%	
Responsive Care				
Pain PCPSS	825	1204	68.5%	
Pain SAS	881	1443	61.1%	
Fatigue	727	1224	59.4%	
Breathing problems	411	720	57.1%	
Family/carer	404	683	59.2%	
Casemix adjusted	outco	mes		
Pain PCPSS		6645	0.15	
Other symptoms		6190	0.28	
Family/carer		4418	0.23	
Psychological/spiritual		6608	0.25	
Pain SAS		6540	0.38	
		6543	0.22	
Breathing problems		6541	0.35	
Bowel problems		6531	0.32	













Phases per episode

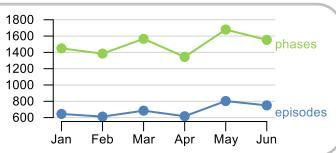
2.1

Volume of data

Patients: 3,593

Episodes: 4,203

Phases: 8,977



Episode length in days

Mean: 8.2

Median: 4.0

